

September 30, 2023 • littlehousecapital.com

Income Maximizer Global Strategy

Investment Objective

- Seeks to provide a predictable stream of dividend and interest income with the goal of lowering overall volatility and conserving capital.
- Provides global exposure to asset classes while attempting to balance risk adjusted returns.
- •Blends a comprehensive set of securities, active strategies, alternative instruments and a proprietary Little House equity product (Dividend Income+)

Investment Team

Robert C. Stimson, CPA CIO, Lead Portfolio Manager James R. Moise

Analyst/ Equity Trader

David K. Mullen

Analyst

Hampton W. Boyd

Associate

Company Overview

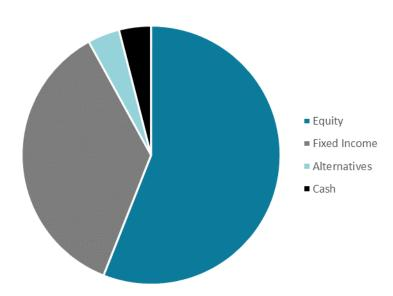
Little House Capital, LLC is an SEC Registered Investment Advisor. The firm was established to redefine the wealth management experience by integrating investment management, financial planning, and complex estate and tax strategies. We provide seamless and comprehensive goal-based solutions that seek to achieve desired outcomes for individuals, families, trusts, and institutions.

Contact Info

Little House Capital 35 Braintree Hill Park, #100 Braintree, MA 02184 Phone: 617-545-5600

Email: LHC@littlehousecapital.com

Allocation (Growth with Income)



Asset Class	Weight
Equity	56%
US Large Cap — Dividend Income +	27%
US Mid Cap	6%
US Small Cap	6%
International Developed Markets	10%
International Emerging Markets	7%
Fixed Income	36%
Individual Bonds	27%
Bond Tilts	9%
Alternatives	4%
Cash	4%

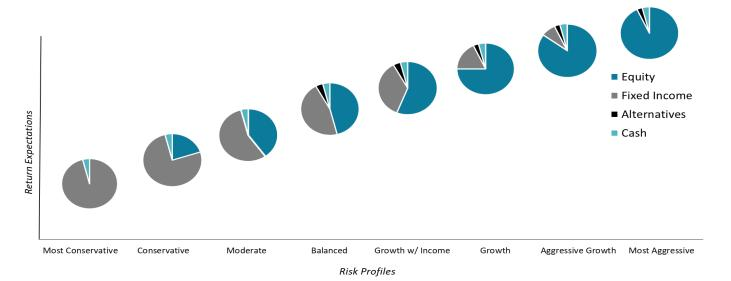
Returns	QTD	YTD	TTM
Total (Gross)	-2.6%	1.9%	9.4%
Total (Net)	-2.9%	1.1%	8.4%
Equity	-4.0%	2.5%	14.7%
Fixed Income	-1.1%	1.3%	3.7%
Alternatives	1.9%	0.2%	1.3%
Cash	0.7%	1.8%	1.8%



September 30, 2023 • littlehousecapital.com

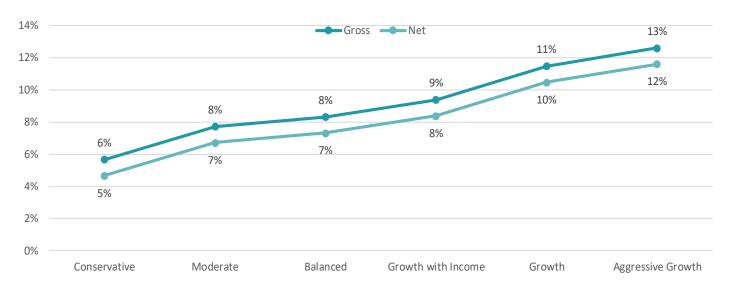
Income Maximizer Global Strategy

Asset Mix Risk and Return



Risk Profile Conservative Balanced Growth w/ Most Moderate Growth **Aggressive** Most **Conservative** Income Growth **Aggressive** 75% 85% 0% 20% 40% 56% 93% Equity 46% Fixed Income 96% 76% 56% 46% 36% 18% 8% 0% **Alternatives** 0% 0% 0% 4% 4% 3% 3% 3% 4% 4% 4% 4% 4% 4% Cash 4% 4%

Performance vs. Risk/Return (TTM)



Disclosure: Little House Capital, LLC is a registered investment advisor with the SEC. For complete disclosures please see our brochure at sec.gov or by contacting us and requesting it directly. This material has been prepared for information purposes only. Investment products and strategies are not guaranteed by Little House Capital LLC, are not insured by the FDIC or by any other government agency and may lose value. The performance quoted represents past performance and does not guarantee future results. Performance is net-of-fees based on a standard fee of 1%/yr. Holdings and allocation may not reflect our current investment views and should not be used as the basis for an investment decision. Determining the suitability of this product will depend on feedback and risk tolerance of individual clients. For legal and tax matters, legal and tax advisors should be consulted. All material is believed to be reliable, but accuracy is not guaranteed. This is not a warranty for liability on decisions based on such information. This is not a solicitation for any order to buy or sell securities. Performance, risk/reward characteristics, and charts provided by Bloomberg. Copyright by Little House Capital.